5 tips for Solo Tester

How to improve your testing in a fast-paced development environment

Pekka Pönkänen November 23rd, 2021



Agenda

Introduction

5 Tips for a Solo Tester Wrap-up

Introduction

Some facts about me

Current position QA Engineer at Wolt

Worked in the Information Technology domain 10 years

Studying Cyber Security Master's Interested in accessibility and security




Walked the length of Japan



Twitter: @ponkape
LinkedIn: /in/pekkaponkanen/


5 tips for Solo Tester



Eyes on the Prize -Keep your goals in mind



- Review the project / product business requirements
- Focus testing on the business-critical areas to scope the testing
- Understand the user and collect the feedback
- Interview the business owners and product leads



Timeboxing





- Rethink the test cases
- Decide a time frame for larger tasks, and stick to them
- Task delegation
- Challenge the possible ways of working

Automation




- Create a proof of concepts and find suitable tools for automating testing
- Communicate with your team about the possible problems you might have with automation
- Allocate time for automation
- Automate daily tasks to make life easier
- ... and GO!



Exploratory testing



- Plan the session (goals, notes, environment setup)
- Create a team session and explore together
- Study and learn how to use debug tools
- Address all the issues!



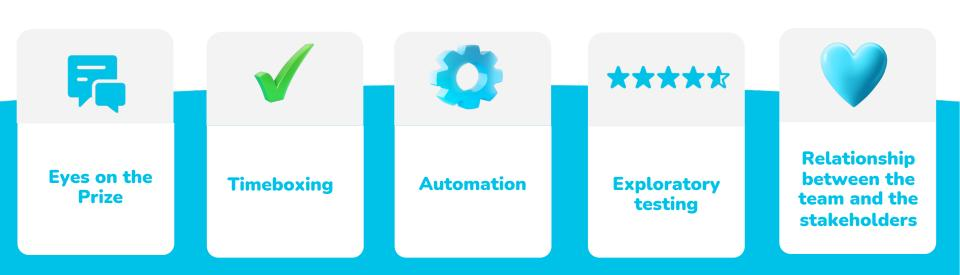
Relationship between the team and the stakeholders



- Communicate in a relaxed manner but be precise and concrete
- Ask, ask, and ask!
- Choose the suitable communication method
- Open and transparent communication



WRAP-UP



Happy testing!